

2019 Pontevedra ITU Cross Triathlon World Championships

Age groups - Results by gender

F

Rank	Cat.R.	Bib	Name	Country	Swim	1st Transition	Bike	2nd Transition	Run	Finish Time
1	1	3417	Eva Garcia Gonzalez	ESP 	18:27	1:10	1:26:35	2:15	29:31	2:17:56
2	1	3420	Aida Garcia Lopez	ESP 	21:09	2:00	1:26:21	2:13	30:57	2:22:39
3	1	3358	Anna Pauline Saßerath	GER 	15:56	1:10	1:31:16	2:06	33:40	2:24:07
4	1	3382	María Calleja Aguayo	ESP 	16:45	1:10	1:30:49	2:31	33:34	2:24:49
5	2	3390	Lisa Schröder-Ott	GER 	17:54	1:10	1:30:32	2:29	34:18	2:26:22
6	1	3363	Ségolène Leberon	FRA 	19:01	1:21	1:30:23	2:15	34:22	2:27:21
7	3	3384	Inmaculada Pino Gomez	ESP 	21:36	2:20	1:27:43	2:22	34:37	2:28:36
8	2	3418	Maria Fernandez Lores	ESP 	20:20	1:10	1:34:07	2:16	32:42	2:30:34
9	1	3369	Isabel González Fuentesfría	ESP 	18:07	1:10	1:36:11	2:18	33:05	2:30:50
10	1	3462	Carol Rasmussen	DEN 	21:53	1:10	1:32:52	2:27	32:48	2:31:09
11	2	3359	Shiva Leisner	DEN 	18:06	1:57	1:36:01	2:47	36:15	2:35:03
12	2	3362	Ana Gay Parraga	ESP 	21:33	1:10	1:37:25	2:13	33:07	2:35:26
13	2	3403	Alexandra Borrelly	FRA 	19:33	2:02	1:34:55	2:38	36:50	2:35:56
14	4	3389	Sara-Diane Gorges	GER 	21:08	1:10	1:35:33	2:34	35:35	2:35:57
15	2	3370	Enara Herran Martinez	ESP 	18:39	1:10	1:37:29	2:45	36:22	2:36:23
16	3	3366	Jessica Henderson	AUS 	17:14	1:56	1:38:13	2:46	36:50	2:36:56
17	3	3430	Lise Sohl Jeppesen	DEN 	19:12	1:10	1:36:02	2:31	38:16	2:37:10
18	4	3422	Teresa Pons Munill	ESP 	22:08	1:46	1:35:48	2:39	34:59	2:37:17
19	3	3406	Rachel Clay	GBR 	21:56	2:23	1:36:39	2:37	35:44	2:39:17
20	1	3437	Rachel Kirkwood	GBR 	18:26	1:10	1:40:21	3:07	36:22	2:39:25
21	5	3396	Mirtha Realpe	COL 	19:43	2:22	1:40:49	2:23	34:13	2:39:29
22	4	3415	Lindsay Jackson	USA 	20:06	1:10	1:37:49	3:14	37:29	2:39:46
23	5	3426	Cathy Atkinson	GBR 	20:24	1:10	1:39:07	3:01	36:18	2:39:59
24	3	3357	Maria Hernández Contijoch	ESP 	20:56	1:29	1:40:22	2:23	35:19	2:40:28
25	5	3409	Claudia Wilesmith	GBR 	20:54	2:20	1:39:13	2:30	35:40	2:40:36
26	3	3372	Emilie Attanasio	FRA 	21:29	1:10	1:38:35	2:45	37:48	2:41:45
27	6	3407	Jackie Field	GBR 	22:41	2:30	1:39:36	2:50	34:16	2:41:50
28	6	3419	María José Garcia Alvarez	ESP 	17:57	1:10	1:44:47	2:32	35:33	2:41:59
29	7	3410	Emma-Jane Hughes	IRL 	21:51	1:10	1:40:26	2:37	36:38	2:42:40
30	1	3464	Josie Sinclair	NZL 	17:45	2:23	1:41:22	2:59	38:24	2:42:51
31	2	3451	Anne-Mette Mortensen	DEN 	23:05	2:30	1:38:22	2:47	36:13	2:42:56
32	6	3386	Laura Jane Mulcahy	GBR 	21:45	2:33	1:42:53	2:33	34:32	2:44:15
33	7	3421	Beatriz Molina Garcia	ESP 	22:41	1:10	1:40:09	2:39	37:52	2:44:29
34	4	3379	Caitlin Port	CAN 	20:26	1:10	1:43:43	2:48	36:39	2:44:45
35	8	3416	Malvina Gomes	POR 	21:48	3:24	1:39:39	2:41	37:36	2:45:05
36	7	3387	Ruth Owen Evans	GBR 	23:18	2:04	1:38:12	2:58	38:52	2:45:23
37	9	3404	Sandrine De Marco	FRA 	21:47	1:50	1:40:32	2:51	38:50	2:45:48
38	3	3440	Britta Anderson	GER 	21:21	1:10	1:43:43	2:37	37:18	2:46:08
39	5	3373	Delphine Guillot	FRA 	19:46	1:57	1:42:37	3:12	39:35	2:47:05
40	2	3456	Janet Soule	USA 	24:46	2:50	1:40:44	3:05	36:33	2:47:56
41	8	3427	Renell Brennan	GBR 	23:38	3:26	1:42:20	2:49	36:24	2:48:35
42	8	3385	Concepcion Velazquez Martinez	ESP 	20:22	1:55	1:47:06	2:36	37:20	2:49:16
43	6	3374	Sara De Pablo	GBR 	23:23	2:17	1:43:30	2:46	37:44	2:49:38
44	10	3411	Philippa Jane Keith	KEN 	20:28	2:11	1:43:52	2:38	41:01	2:50:09
45	11	3412	Katarzyna Galewicz	POL 	35:11	2:47	1:33:05	3:24	36:43	2:51:09
46	4	3433	Susana Coto Fernández	ESP 	21:06	2:22	1:49:54	2:31	35:56	2:51:46
47	4	3368	Rita Lopes	POR 	20:14	1:10	1:55:23	2:06	33:24	2:52:15
48	5	3438	Sally Mortleman	GBR 	23:06	2:52	1:46:08	2:59	38:15	2:53:19
49	9	3391	Jen Hodgson	NZL 	25:22	2:32	1:43:16	2:42	39:56	2:53:46
50	9	3425	Emmanuelle Massonnat	FRA 	26:27	2:33	1:44:30	2:48	37:39	2:53:54
51	3	3460	Clare Leung	AUS 	23:03	1:10	1:48:06	2:41	39:27	2:54:26
52	10	3429	Melanie Rodrigue	AUS 	21:23	3:27	1:45:30	3:09	42:10	2:55:36
53	6	3448	Lindy Kronen	AUS 	23:41	2:02	1:45:56	2:55	41:14	2:55:46

2019 Pontevedra ITU Cross Triathlon World Championships

Age groups - Results by gender

F

Rank	Cat.R.	Bib	Name	Country	Swim	1st Transition	Bike	2nd Transition	Run	Finish Time
54	10	3388	Amanda Pirie	GBR	21:40	2:13	1:50:08	3:09	39:22	2:56:30
55	11	3424	Severine Guerif	FRA	33:42	2:47	1:45:55	2:38	32:40	2:57:40
56	12	3405	Erna Fontein	FRA	18:57	2:08	1:36:09	3:43	57:03	2:57:58
57	4	3461	Libby Thomas	AUS	20:16	2:56	1:51:57	2:34	40:24	2:58:06
58	1	3354	Nerea Ortiz Serrano	ESP	20:58	1:36	1:53:02	2:23	40:40	2:58:38
59	13	3400	Esmeralda Agullo Esclapez	ESP	22:59	3:12	1:54:38	2:40	38:10	3:01:36
60	7	3450	Monica Wolf	CAN	27:39	4:37	1:47:29	3:57	37:57	3:01:36
61	8	3435	Inmaculada Sanchez Belis	ESP	20:35	2:31	1:47:15	3:06	51:54	3:05:19
62	1	3468	Lynne Pattle	NZL	22:58	3:07	1:55:22	3:34	41:24	3:06:24
63	7	3378	Larissa Oates	AUS	26:05	2:41	1:55:59	2:56	39:09	3:06:49
64	9	3441	Diana Mull	GER	29:53	2:12	1:54:55	3:03	37:36	3:07:38
65	2	3355	Danielle Bergs	NZL	22:09	1:10	2:00:03	3:00	41:58	3:08:18
66	11	3393	Almari De Milander	RSA	27:19	3:46	1:57:16	3:14	37:11	3:08:45
67	8	3371	Carolina Laurentiu Granja	ESP	21:29	2:12	2:01:45	3:19	40:46	3:09:28
68	12	3392	Ana Alexandra Martinho	POR	21:32	2:18	2:07:48	2:43	37:11	3:11:31
69	10	3447	Lucie Ayotte	AUS	30:47	2:58	1:54:44	2:46	40:28	3:11:40
70	5	3455	Belinda Marais	RSA	27:12	5:34	1:50:55	3:48	44:29	3:11:57
71	6	3458	Noella Buchanan	AUS	26:11	2:55	1:55:59	2:51	44:16	3:12:10
72	11	3445	Christina Halioris	USA	24:01	4:44	1:58:53	3:46	42:19	3:13:41
73	12	3434	Mª Belen Lemat Cabral	ESP	35:15	2:51	1:58:45	2:51	37:53	3:17:33
74	13	3439	Ella Pyman	GBR	25:48	2:58	2:03:18	3:04	43:14	3:18:20
75	14	3436	Louise Gibson	GBR	36:40	2:40	1:55:00	3:17	42:09	3:19:44
76	15	3443	May-Li Cuypers	USA	22:17	2:42	2:09:33	3:08	42:47	3:20:25
77	5	3367	Daniela Toledo	COL	35:42	3:41	2:01:10	3:50	37:25	3:21:46
78	7	3457	Blanche Teyssier	USA	25:43	4:19	2:04:14	4:06	44:56	3:23:17
79	16	3449	Solange Benz	BRA	21:40	2:47	2:12:04	3:29	44:05	3:24:02
80	14	3414	Stephanie Seddon-Brown	POR	22:43	2:51	2:11:23	3:11	44:17	3:24:23
81	2	3465	Barbara Peterson	USA	27:40	5:21	2:05:42	3:50	42:59	3:25:30
82	13	3397	Daniela Alexandra Orbe Zárate	ECU	34:58	2:40	2:01:32	3:57	44:34	3:27:38
83	14	3395	Kelly Henry	CAN	33:58	4:42	2:13:18	3:13	38:58	3:34:07
84	8	3454	Nicola Dick	GBR	27:55	2:40	2:15:57	2:51	45:56	3:35:17
85	9	3377	Jessica Monagle	AUS	22:37	3:29	2:22:32	4:08	48:28	3:41:13
86	12	3428	Miharu Shinohara	JPN	31:10	5:19	2:23:20	5:00	40:23	3:45:11
87	2	3469	Sheri Schrock	USA	31:18	4:29	2:19:04	3:54	54:50	3:53:32
88	3	3466	Marianne Hergouth	AUT	40:21	4:06	2:23:28	3:39	49:19	4:00:52
89	6	3361	Alicia Arjona Paredes	ESP	26:54	3:28	2:47:30	3:04	55:27	4:16:21
90	9	3459	Julie Bunyard	AUS	30:43	3:38	2:41:54	5:14	1:07:23	4:28:50
		3365	Emma Coakley	USA	15:37	3:12	—	—	—	—
		3442	Deborah Brzyeki	USA	49:02	—	—	—	—	—

2019 Pontevedra ITU Cross Triathlon World Championships

Age groups - Results by gender

M

Rank	Cat.R.	Bib	Name	Country	Swim	1st Transition	Bike	2nd Transition	Run	Finish Time
1	1	3023	Aleix Sierra Oliver	ESP 	17:16	1:45	1:12:55	1:50	25:37	1:59:22
2	2	3026	Thibault Gire	FRA 	14:50	1:42	1:12:30	2:07	28:23	1:59:30
3	3	3011	Ruben Cuellar Mantas	ESP 	13:48	1:14	1:15:31	1:55	27:11	1:59:37
4	4	3027	Clément Grandy	FRA 	14:57	1:28	1:15:53	1:52	25:38	1:59:46
5	1	3075	Leon Martin Drajer .	ESP 	14:47	1:23	1:15:05	1:55	27:44	2:00:52
6	1	3059	Mathieu Desserprit	FRA 	15:26	1:58	1:13:57	2:06	27:51	2:01:16
7	1	3144	Nicolas Durin	FRA 	17:26	1:10	1:13:08	1:58	28:23	2:02:03
8	1	3041	Jorge Recuero Heras	ESP 	16:47	1:18	1:13:00	2:09	28:58	2:02:10
9	2	3039	Alejandro Pareja Villar	ESP 	13:48	1:25	1:16:45	2:03	29:06	2:03:04
10	1	3255	Gianpietro De Faveri	ITA 	13:09	1:27	1:16:22	2:36	29:44	2:03:16
11	2	3084	Juan Carlos Nieto Gracia	ESP 	18:21	1:28	1:15:01	1:59	26:36	2:03:23
12	5	3033	Brendon Bergs	NZL 	16:03	1:20	1:15:47	2:07	28:55	2:04:09
13	2	3056	Ulises Nava Celorrio	ESP 	15:55	1:15	1:14:47	2:02	30:42	2:04:39
14	1	3192	Jeff Satge	FRA 	17:40	1:10	1:14:49	2:05	28:59	2:04:41
15	3	3087	David Rodriguez Lopez	ESP 	14:02	1:13	1:19:30	1:50	28:17	2:04:50
16	3	3042	Pierric Brochet	FRA 	15:20	1:26	1:17:21	2:03	29:01	2:05:10
17	4	3093	Olivier Demichel	FRA 	15:28	1:30	1:17:58	2:06	28:29	2:05:28
18	6	3024	Enrique Terol Perez	ESP 	14:08	1:15	1:16:57	1:59	31:12	2:05:29
19	2	3268	Gerald Will	AUT 	14:26	1:10	1:16:00	2:11	31:49	2:05:35
20	3	3062	Tjardo Visser	NED 	14:05	1:29	1:19:56	2:18	28:38	2:06:25
21	2	3135	Basilio Polvillo Rogerio	ESP 	17:29	1:10	1:15:35	2:15	30:03	2:06:30
22	4	3043	Christopher Dupre	FRA 	18:05	1:42	1:17:50	1:53	27:08	2:06:36
23	5	3088	Bernardo Rubio Herrada	ESP 	18:01	1:36	1:16:51	2:06	28:08	2:06:41
24	7	3028	Brian Tetard	FRA 	13:46	1:13	1:19:50	2:02	29:59	2:06:49
25	3	3146	Ludovic Prouzet	FRA 	15:10	1:52	1:18:08	2:42	29:15	2:07:05
26	8	3029	Jonathan Chatten	GBR 	14:03	1:17	1:21:16	1:55	28:40	2:07:09
27	6	3072	Juan Andres Cano Cuevas	ESP 	16:29	1:47	1:16:33	1:58	30:53	2:07:37
28	7	3073	José Antonio Castilla Menéndez	ESP 	17:34	1:23	1:16:39	2:15	29:49	2:07:39
29	4	3119	Daniel Becerril Gimeno	ESP 	17:14	1:10	1:18:24	2:09	28:55	2:07:51
30	5	3049	Diego Moreno Rodríguez	ESP 	16:15	1:23	1:18:48	2:03	29:33	2:08:01
31	5	3130	Enrique Moran Gonzalez	ESP 	17:55	1:59	1:17:46	2:10	28:16	2:08:04
32	4	3055	Luis Martínez Cubillo	ESP 	15:30	1:24	1:18:43	1:57	30:45	2:08:18
33	3	3247	Graham Baxter	GBR 	17:11	1:10	1:17:48	2:13	29:58	2:08:19
34	6	3142	Albert Torres Carles	ESP 	15:03	1:16	1:20:06	2:04	30:11	2:08:37
35	7	3165	Nuno Silva	POR 	21:35	1:41	1:16:08	2:01	27:32	2:08:55
36	8	3164	Ricardo Senos	POR 	19:56	1:10	1:18:04	2:11	27:58	2:09:17
37	9	3031	Scott Anderson	GER 	14:27	1:20	1:20:45	2:07	30:42	2:09:18
38	2	3203	Rui Galinha	POR 	16:25	1:26	1:19:48	2:06	29:43	2:09:26
39	10	3013	Gerard Lopez Gomez	ESP 	15:39	1:41	1:22:42	1:59	27:45	2:09:44
40	9	3147	Anthony Rabeau	FRA 	17:09	1:10	1:19:42	2:17	29:36	2:09:53
41	1	3008	Matthew Clough	NZL 	14:46	1:21	1:22:31	2:03	29:31	2:10:10
42	10	3145	Eric Philibert	FRA 	16:21	1:17	1:19:24	2:13	31:14	2:10:27
43	11	3021	Aitor Ramírez Martínez	ESP 	19:15	1:54	1:18:38	2:10	28:56	2:10:51
44	11	3120	Llibert Fortuny I Cendra	ESP 	15:11	1:46	1:21:05	2:14	31:01	2:11:15
45	8	3076	Javier Fernandez Fernandez	ESP 	19:13	1:37	1:17:44	2:03	30:53	2:11:28
46	5	3066	Diogo Silva	POR 	18:34	2:15	1:19:50	2:05	28:51	2:11:33
47	9	3095	Rob Parry	GBR 	17:14	1:22	1:20:50	2:11	30:15	2:11:50
48	2	3004	Jules Dumas	FRA 	15:22	1:13	1:21:10	2:00	32:08	2:11:51
49	6	3052	Francisco Garcia Reguera	ESP 	17:58	1:36	1:21:06	2:26	29:03	2:12:07
50	10	3096	Brad Pontin	GBR 	15:58	1:27	1:22:25	2:03	30:18	2:12:10
51	1	3293	Martin König	GER 	17:14	1:10	1:20:07	2:03	32:21	2:12:53
52	12	3134	Pedro Antonio Plaza Rodríguez	ESP 	18:20	2:22	1:19:38	2:15	30:24	2:12:57
53	11	3077	Porfirio Fernandez Vidal	ESP 	20:53	1:10	1:18:41	2:14	30:06	2:13:03

2019 Pontevedra ITU Cross Triathlon World Championships

Age groups - Results by gender

M

Rank	Cat.R.	Bib	Name	Country	Swim	1st Transition	Bike	2nd Transition	Run	Finish Time
54	4	3257	Martin Ralph	NZL	18:52	1:10	1:22:05	2:31	28:31	2:13:08
55	5	3233	Antonio Luis Fernandez Perula	ESP	17:41	1:50	1:21:55	2:06	30:14	2:13:44
56	7	3051	Jose Joaquin Garcia Fernandez	ESP	16:49	1:21	1:22:49	1:57	31:01	2:13:54
57	12	3082	David Landeira Castro	ESP	18:01	1:46	1:22:53	2:09	29:16	2:14:03
58	6	3258	Grzegorz Zgliczynski	POL	15:07	1:10	1:26:15	2:13	29:24	2:14:08
59	13	3125	Manuel Hernandez Garcia	ESP	17:23	1:10	1:23:00	2:35	30:22	2:14:29
60	14	3150	Jonathan Heasman	GBR	18:58	1:10	1:20:13	2:27	32:04	2:14:51
61	7	3253	Jörg Schneider	GER	16:42	1:50	1:24:24	2:18	29:43	2:14:55
62	6	3046	Riccardo Roatta	ITA	16:47	1:25	1:23:28	2:07	31:13	2:14:57
63	3	3190	Christophe Chubillau	FRA	19:12	1:10	1:22:44	2:08	29:45	2:14:58
64	13	3086	Enrique Rivas Pulpeiro	ESP	17:33	2:16	1:20:11	2:19	32:47	2:15:04
65	4	3178	Bernabe Angulo Ruiz	ESP	16:31	1:46	1:22:12	2:33	32:11	2:15:11
66	15	3141	Diego Jesus Sotelo Fernandez	ESP	14:13	1:35	1:21:30	2:17	35:48	2:15:20
67	12	3025	Tom Donnenwirth	FRA	18:36	2:06	1:14:48	2:19	37:52	2:15:39
68	7	3048	John Fabricio Palma Paladines	ECU	21:35	2:15	1:18:14	2:27	31:30	2:15:59
69	14	3100	Jeremy Groux	NZL	15:34	1:38	1:23:51	2:20	32:48	2:16:10
70	13	3010	Carlos Brion Sampedro	ESP	12:38	1:21	1:32:31	2:18	27:30	2:16:16
71	8	3060	Ruben Villalain	GBR	13:51	1:46	1:28:47	2:23	29:40	2:16:25
72	15	3101	Paulo Ajuda	POR	21:18	1:10	1:22:34	2:01	30:12	2:17:13
73	8	3240	Carlos Mateos Lopez	ESP	20:32	3:11	1:20:38	2:23	30:51	2:17:34
74	16	3103	Igor Guerreiro	POR	16:24	1:58	1:26:06	2:24	30:54	2:17:44
75	17	3092	Felipe Veiga Jalda	ESP	16:26	1:27	1:26:36	2:18	31:12	2:17:58
76	9	3239	Gonzalo Martín Santana	ESP	15:25	1:10	1:29:00	2:08	30:20	2:18:01
77	5	3182	Francisco Javier Muñoz Zapata	ESP	18:41	1:10	1:25:37	2:08	30:37	2:18:12
78	16	3127	Andres Martín Carmona	ESP	21:42	1:10	1:21:30	2:33	31:57	2:18:51
79	17	3121	Carlos Garcia Blanco	ESP	18:20	1:55	1:24:47	2:09	31:49	2:18:59
80	9	3065	Tiago Pinho	POR	24:45	2:07	1:22:23	2:10	28:01	2:19:24
81	6	3202	Anton Bergs	NZL	19:07	1:10	1:24:42	2:32	31:54	2:19:25
82	14	3030	Alexander Williams	GBR	18:11	2:02	1:25:04	2:17	31:55	2:19:27
83	18	3151	Paul Hilliar	GBR	18:44	2:22	1:25:54	2:22	30:13	2:19:33
84	7	3217	Christopher Davison	AUS	20:05	2:18	1:23:12	2:13	31:48	2:19:35
85	15	3020	Pablo Pedrosa Paz	ESP	15:24	1:28	1:28:46	1:59	32:00	2:19:37
86	10	3057	Jorge Ruiz De León Gómez	ESP	19:04	1:34	1:20:23	2:10	36:30	2:19:39
87	8	3191	Olivier Meisselle	FRA	20:14	2:30	1:23:23	2:18	31:21	2:19:44
88	16	3016	Alfonso Mata Gonzalez	ESP	17:16	1:12	1:27:14	1:57	32:13	2:19:49
89	9	3197	Marcus Williams	GBR	15:18	1:56	1:25:26	2:22	34:56	2:19:55
90	10	3254	Bernd Uebersezig	GER	16:40	1:50	1:26:45	2:19	32:31	2:20:02
91	18	3085	Eloy Rey Martinez	ESP	17:33	2:13	1:25:38	2:16	32:36	2:20:14
92	10	3200	Mauro Cesare Garavaglia	ITA	15:32	1:22	1:27:18	2:16	33:58	2:20:24
93	17	3017	Ruben Mateos Carbajo	ESP	22:32	2:25	1:24:17	2:07	29:05	2:20:25
94	3	3009	Lewis Williams	GBR	18:02	1:14	1:27:58	2:22	30:58	2:20:32
95	11	3054	Jose Joaquin Manzano Gallardo	ESP	21:44	1:10	1:22:32	2:40	32:40	2:20:44
96	11	3209	Robert Scholtz	RSA	17:58	1:10	1:25:56	2:27	33:17	2:20:47
97	19	3091	Bruno Souto Perez	ESP	17:56	2:01	1:25:14	2:18	33:23	2:20:50
98	11	3270	Joost Van Ulden	CAN	19:07	1:10	1:25:08	2:46	32:42	2:20:52
99	20	3109	Juscelino Adeodato De Miranda Vasconcelos	BRA	18:09	2:16	1:25:02	2:08	33:26	2:20:59
100	21	3079	Raul Gonzalez Romero	ESP	17:18	2:13	1:28:36	2:17	30:55	2:21:17
101	8	3047	Dionísio Silva	POR	18:07	2:02	1:24:35	2:27	34:17	2:21:26
102	18	3032	Paris Fellmann	LUX	19:20	2:09	1:25:47	2:26	31:55	2:21:36
103	12	3235	Francisco Gomez Castro	ESP	20:40	1:10	1:26:53	2:20	30:37	2:21:39
104	22	3081	Cesar Iglesias Docal	ESP	19:06	2:25	1:26:24	2:34	31:21	2:21:47
105	12	3198	Georg Harbauer	GER	16:14	2:03	1:25:09	2:50	36:06	2:22:20
106	12	3064	Daniel Castro	POR	19:00	1:42	1:23:52	2:18	35:41	2:22:31

2019 Pontevedra ITU Cross Triathlon World Championships

Age groups - Results by gender

M

Rank	Cat.R.	Bib	Name	Country	Swim	1st Transition	Bike	2nd Transition	Run	Finish Time
107	19	3015	Iñigo Martinez Martinez	ESP	18:07	1:35	1:28:24	2:12	32:16	2:22:33
108	13	3245	David Suarez Redondo	ESP	19:47	1:26	1:26:46	2:39	32:02	2:22:37
109	2	3282	François Consentino	FRA	20:53	1:10	1:26:10	2:28	32:00	2:22:39
110	23	3090	David Sanisidro Rego	ESP	18:31	2:10	1:29:43	2:06	31:03	2:23:31
111	13	3196	Andrew Sole	GBR	16:08	1:55	1:29:51	2:34	33:11	2:23:37
112	19	3163	Paulo Piteira	POR	22:54	2:17	1:26:29	2:18	29:55	2:23:49
113	24	3074	Pablo Cordoba Padilla	ESP	20:14	2:06	1:22:49	2:36	36:16	2:24:00
114	20	3012	Miquel Esteban Saez	ESP	18:08	1:27	1:25:36	2:15	36:42	2:24:06
115	14	3269	Didier Bucheler	BEL	18:42	1:10	1:26:57	2:31	34:57	2:24:16
116	15	3234	Alfonso Jose Gallego Macias	ESP	18:10	2:14	1:27:32	2:36	34:07	2:24:37
117	4	3003	Germán López Ávila	ESP	14:56	1:20	1:32:14	2:07	34:17	2:24:51
118	14	3208	Jean-Michel Vie	POR	19:31	1:45	1:28:40	2:22	33:04	2:25:20
119	9	3040	Manuel Piñeiro Fiel	ESP	18:00	1:45	1:33:50	2:16	29:44	2:25:32
120	20	3153	Mauro Imbriani	ITA	20:31	1:10	1:29:17	3:21	31:32	2:25:49
121	3	3284	Niall Baxter	GBR	19:12	1:10	1:28:10	2:41	34:55	2:26:06
122	25	3094	Guy Dunscombe	GBR	16:41	1:32	1:34:41	3:07	30:28	2:26:27
123	15	3187	Ruben Sio Fernandez	ESP	22:23	2:10	1:26:22	2:29	33:45	2:27:07
124	21	3158	Marco Cristo	POR	18:11	2:36	1:29:41	2:39	34:12	2:27:18
125	1	3312	Yves Le Nouaille	FRA	19:56	1:10	1:28:32	3:00	34:52	2:27:28
126	16	3261	João Nunes	POR	20:07	1:33	1:30:52	2:24	32:45	2:27:39
127	4	3279	Carlos Ibañez Muñoz	ESP	20:05	1:10	1:29:41	2:17	34:32	2:27:43
128	5	3295	Wayne Leighton	NZL	17:40	1:53	1:31:23	2:32	34:31	2:27:57
129	17	3244	Sergi Sanchez Grau	ESP	19:05	1:10	1:28:35	2:29	36:42	2:28:00
130	26	3110	Felipe Santiago Vintimilla Paredes	ECU	23:52	1:10	1:26:10	2:35	34:16	2:28:02
131	22	3157	David Costa	POR	19:35	1:10	1:30:25	2:23	34:47	2:28:18
132	16	3194	David Boyes	GBR	21:56	1:10	1:29:03	2:23	33:50	2:28:21
133	6	3298	Armand Surwilo	POL	18:51	2:16	1:28:41	2:41	36:11	2:28:37
134	23	3140	Alfonso Ruiz Gómez	ESP	20:33	2:21	1:28:16	3:05	34:26	2:28:39
135	7	3296	Geoffrey Matthews	NZL	17:57	1:10	1:32:41	2:51	34:23	2:29:00
136	24	3172	Paúl Vélez Barzallo	ECU	18:11	1:10	1:27:39	2:39	39:42	2:29:19
137	25	3152	Paul Whitesmith	GBR	17:42	2:08	1:32:28	2:28	34:52	2:29:36
138	18	3256	Yoshiaki Miura	JPN	20:54	1:10	1:28:48	2:49	36:01	2:29:41
139	21	3022	Daniel Sales Roger	ESP	15:36	1:31	1:30:58	2:08	39:36	2:29:46
140	17	3180	Oscar Jesús Fernández Vega	ESP	19:40	1:10	1:37:24	2:12	29:22	2:29:46
141	26	3117	Ignacio Alcantara Garvia	ESP	19:13	1:10	1:32:09	2:27	34:53	2:29:51
142	18	3199	Falk Lippelt	GER	16:36	1:59	1:32:21	2:39	36:43	2:30:16
143	2	3314	Gil Salmon	FRA	24:28	1:45	1:28:53	2:27	32:53	2:30:25
144	13	3067	Stetsiuk Dmytro	UKR	24:30	1:10	1:32:55	2:17	29:42	2:30:32
145	19	3184	Marcos Rodriguez Baliña	ESP	16:50	1:10	1:33:50	2:35	36:10	2:30:33
146	27	3122	Florindo Jose Gonzalez Gonzalez	ESP	20:20	1:10	1:27:07	2:37	39:23	2:30:35
147	19	3238	Celso Lopez Vazquez	ESP	21:09	1:10	1:29:53	2:38	35:48	2:30:37
148	20	3186	Alfredo Sanchez Reina	ESP	20:11	1:10	1:33:43	2:57	32:49	2:30:48
149	3	3320	Keiji Matsuba	JPN	22:05	2:14	1:30:33	2:47	33:23	2:31:01
150	21	3185	Jose Carlos Ruiz Moyano	ESP	19:22	2:30	1:35:28	2:19	31:25	2:31:04
151	27	3071	Juan Carlos Candal De La Cruz	ESP	23:51	3:23	1:26:06	2:27	35:24	2:31:10
152	28	3132	Manuel Pedre Vazquez	ESP	23:35	1:10	1:26:56	2:42	37:24	2:31:47
153	22	3218	Jason Dennis	AUS	19:39	1:10	1:32:30	2:41	36:08	2:32:07
154	28	3070	Jose Alberto Arias Muñiz	ESP	19:13	1:42	1:36:37	2:04	32:58	2:32:32
155	29	3154	Yasuhiro Kojima	JPN	18:34	2:25	1:34:21	3:08	34:32	2:32:58
156	29	3078	Diego Freire Calvo	ESP	25:46	1:10	1:28:54	3:02	35:00	2:33:50
157	23	3224	Johan Uessler	COL	23:57	1:10	1:30:29	2:45	36:04	2:34:25
158	24	3195	Mark Henrick	GBR	17:16	2:15	1:34:26	2:48	37:57	2:34:40
159	14	3053	Martin Gonzalez Vazquez	ESP	23:36	1:10	1:35:44	2:36	31:40	2:34:46

2019 Pontevedra ITU Cross Triathlon World Championships

Age groups - Results by gender

M

Rank	Cat.R.	Bib	Name	Country	Swim	1st Transition	Bike	2nd Transition	Run	Finish Time
160	8	3294	Pio Moro	ITA	22:57	3:00	1:30:47	2:57	35:24	2:35:03
161	25	3179	Rafael Cabañeros Robles	ESP	23:37	1:10	1:34:53	2:33	32:57	2:35:08
162	30	3102	César Andrade	POR	17:46	2:45	1:39:07	2:17	33:24	2:35:17
163	26	3201	Aaron Sanchez Garcia	MEX	23:51	1:10	1:32:04	2:46	35:40	2:35:30
164	10	3038	Alejandro Gil Rojas	ESP	18:06	2:12	1:35:51	2:30	37:00	2:35:36
165	30	3161	Marco Filipe	POR	24:59	1:10	1:34:53	2:38	31:59	2:35:38
166	27	3213	Fernando Lopez	USA	23:19	1:10	1:34:42	2:46	33:52	2:35:48
167	4	3326	Cliff Millemann	USA	21:59	1:10	1:30:27	3:36	38:37	2:35:49
168	31	3123	Pablo Gonzalez Mendez	ESP	21:21	2:28	1:29:29	3:01	39:42	2:35:59
169	9	3289	David Stewart	GBR	20:18	1:58	1:38:10	2:48	33:28	2:36:40
170	20	3232	Jose Luis Bru Gimenez	ESP	25:02	1:10	1:34:13	2:52	33:27	2:36:43
171	21	3241	Francisco Jose Perez Ibañez	ESP	21:46	1:10	1:37:30	2:49	33:45	2:37:00
172	32	3133	Bernardo Piñeiro Abalo	ESP	23:06	2:23	1:34:08	2:33	35:29	2:37:36
173	31	3107	Helton Carlos C. Vasconcelos Gomes Vieira	BRA	18:05	2:15	1:36:58	3:10	37:24	2:37:50
174	32	3111	Adrián David Yépez Quintana	ECU	16:44	3:50	1:42:47	2:37	32:19	2:38:15
175	28	3219	Simon Direen	AUS	18:20	1:58	1:42:33	2:30	33:11	2:38:31
176	5	3316	Nicholas Farnell	GBR	22:24	2:07	1:35:31	2:46	36:09	2:38:56
177	29	3204	Fernando Igreja	POR	28:18	2:27	1:29:34	2:43	35:59	2:38:59
178	22	3236	Jesus Javier Gonzalez Espinosa	ESP	19:55	2:05	1:39:37	2:29	35:21	2:39:24
179	6	3318	Dean Hardie	GBR	23:43	1:10	1:38:51	2:20	33:54	2:39:57
180	11	3037	Ricardo Fernandez Garcia	ESP	23:06	1:45	1:37:18	2:23	35:29	2:39:59
181	10	3305	Manoel Alberto Lopes Dias	BRA	20:41	1:10	1:42:29	2:20	34:13	2:40:51
182	1	3334	Stefano Piolanti	ITA	24:51	3:05	1:34:58	2:46	35:15	2:40:54
183	30	3216	Steve Smith	USA	18:20	2:42	1:38:49	2:41	38:48	2:41:18
184	23	3262	Mário Sousa	POR	25:06	2:41	1:38:32	2:38	32:23	2:41:18
185	33	3089	Ruben Sanchez Vazquez	ESP	22:59	1:10	1:39:36	2:43	35:16	2:41:42
186	34	3080	Juan Jose Gutierrez Esteban	ESP	19:37	1:10	1:39:36	2:32	39:17	2:42:10
187	31	3214	Todd Pilger	USA	18:20	3:36	1:37:19	3:38	39:24	2:42:14
188	5	3005	Finn Trenholm	GBR	15:37	1:40	1:41:58	2:27	41:02	2:42:42
189	24	3252	Volker Ashauer	GER	20:40	3:11	1:39:01	2:55	37:08	2:42:52
190	32	3215	Mike Preston	USA	30:09	1:10	1:27:54	3:09	40:40	2:43:00
191	33	3139	Israel Romero Godoy	ESP	18:49	1:10	1:41:20	2:44	39:01	2:43:02
192	25	3266	Stephen Lohr	USA	23:28	3:11	1:37:49	2:43	36:24	2:43:34
193	35	3099	Takahiro Mishina	JPN	21:02	1:10	1:43:25	3:10	34:58	2:43:43
194	15	3058	Albert Sarda Gimeno	ESP	19:36	2:19	1:41:04	2:47	38:28	2:44:11
195	11	3275	Jesús Alberto Alonso Abad	ESP	21:51	1:10	1:41:28	3:34	36:25	2:44:26
196	26	3250	Jeremy Pugh	GBR	23:16	1:10	1:39:14	2:47	38:29	2:44:55
197	2	3340	Jaroslav Balatka	CZE	28:43	2:39	1:34:04	2:40	37:04	2:45:09
198	34	3169	Fabio Lucio Boaventura	BRA	22:19	1:10	1:39:48	3:10	39:02	2:45:28
199	12	3045	Liam OHara	GBR	17:53	2:23	1:46:36	2:42	36:09	2:45:42
200	7	3327	George Chesters	AUS	16:57	2:30	1:45:40	2:36	38:23	2:46:05
201	12	3303	Adrian Wenban	AUS	22:50	1:10	1:38:44	3:15	40:18	2:46:16
202	33	3193	Simon Aplin	GBR	17:57	1:10	1:46:12	2:33	38:39	2:46:29
203	35	3136	Miguel Precedo Pose	ESP	23:07	1:10	1:39:24	2:41	40:27	2:46:48
204	13	3044	David Janes	GBR	16:17	2:10	1:46:02	2:53	39:59	2:47:20
205	36	3126	Francisco Javier Iglesias Prado	ESP	26:33	1:10	1:39:43	2:38	37:48	2:47:50
206	36	3097	James Wren	GBR	22:22	1:10	1:47:34	2:30	34:30	2:48:04
207	37	3129	Javier Mon Fernandez	ESP	19:54	1:10	1:40:57	-	46:28	2:48:18
208	37	3106	Daniel David Manzano Liscano	VEN	19:21	2:28	1:46:58	3:03	36:33	2:48:20
209	13	3287	Paul Moore	GBR	19:29	1:10	1:46:15	3:01	39:07	2:49:00
210	8	3311	Dominique Granier	FRA	24:24	2:14	1:40:58	2:57	38:38	2:49:09
211	27	3260	Joaquim Lopes	POR	37:34	1:48	1:35:39	2:38	32:53	2:50:30
212	9	3325	George Lester	USA	27:15	3:15	1:38:33	3:21	38:44	2:51:06

2019 Pontevedra ITU Cross Triathlon World Championships

Age groups - Results by gender
















M

Rank	Cat.R.	Bib	Name	Country	Swim	1st Transition	Bike	2nd Transition	Run	Finish Time
213	28	3251	Scott Winnard	GBR	21:26	2:16	1:49:23	2:49	35:22	2:51:15
214	14	3291	Simon Taylor	GBR	17:42	2:18	1:58:25	2:33	31:13	2:52:09
215	15	3302	Mark Dew	AUS	21:20	2:58	1:40:18	4:27	43:08	2:52:10
216	29	3231	Enrique Luis Alvarez Estevez	ESP	23:17	3:02	1:43:18	2:55	39:43	2:52:13
217	16	3281	Jose Manuel Lara Davila	ESP	23:47	3:27	1:42:00	3:00	40:28	2:52:40
218	38	3162	Hugo Fonseca	POR	26:12	1:10	1:48:06	2:27	34:57	2:52:51
219	10	3323	Stephen Cole	USA	19:47	2:51	1:44:57	3:11	42:09	2:52:52
220	11	3328	Andrew Loose	AUS	16:48	2:35	1:48:40	3:08	41:54	2:53:03
221	30	3259	João Gomes	POR	19:45	1:10	1:48:13	3:09	40:58	2:53:13
222	17	3280	Roberto Izquierdo Peñacoba	ESP	24:14	2:20	1:48:54	3:03	36:28	2:54:57
223	34	3181	Faustino Meis Veiga	ESP	20:27	3:17	1:55:08	2:33	34:00	2:55:22
224	3	3336	Alan Pattle	NZL	23:10	2:58	1:43:07	3:34	42:51	2:55:39
225	39	3159	Luís Duarte Dos Santos	POR	27:03	1:10	1:41:59	2:48	43:05	2:56:04
226	12	3324	Craig Harrison	USA	22:54	1:10	1:44:21	4:18	43:49	2:56:30
227	18	3285	Mark Johnson	GBR	26:53	2:54	1:45:44	2:30	39:12	2:57:11
228	31	3267	Jukka Valkonen	USA	21:26	2:34	1:49:39	4:40	39:21	2:57:39
229	6	3001	Martin Casal Mourelos	ESP	14:48	1:21	1:55:28	3:11	43:13	2:57:58
230	35	3221	Alessandro Pimentel	BRA	17:47	3:27	1:58:42	2:54	36:50	2:59:37
231	19	3297	Joe Morrison	NZL	24:40	2:49	1:46:52	3:09	42:16	2:59:44
232	38	3098	Ryoichi Higashino	JPN	20:09	1:10	1:52:11	2:44	43:31	2:59:44
233	4	3335	Ivar Mjåland	NOR	26:09	2:50	1:47:02	3:16	41:32	3:00:47
234	13	3319	David Thompson	GBR	24:17	2:40	1:50:19	3:22	40:53	3:01:30
235	14	3329	Zdeněk Orner	CZE	23:37	4:06	1:43:48	3:31	47:28	3:02:29
236	22	3018	Antxon Mitxelena Gonzalez	ESP	25:16	1:10	1:52:52	2:47	40:30	3:02:33
237	20	3299	Robert Ballou	USA	23:37	3:34	1:49:23	3:55	42:13	3:02:40
238	40	3148	Freddy Casallas	GBR	21:47	1:10	1:56:05	3:40	40:23	3:03:04
239	41	3160	Hugo Durão	POR	25:16	2:47	1:47:52	3:26	43:51	3:03:10
240	21	3292	Christian Ulf-Hansen	GBR	21:11	2:21	2:01:11	3:02	38:58	3:06:41
241	36	3220	David Gunn	AUS	22:37	2:47	1:58:36	3:17	39:27	3:06:43
242	42	3166	Boris Castro	USA	29:00	2:56	1:50:20	3:06	41:47	3:07:07
243	32	3237	Stephan Andre Jeandon	ESP	23:19	2:47	1:54:59	3:39	43:33	3:08:16
244	5	3333	Colin Hunt	GBR	29:52	2:31	1:52:55	3:07	41:10	3:09:33
245	43	3170	Dimas Salvia	BRA	19:05	1:10	2:03:22	2:58	44:53	3:11:26
246	39	3083	José Luis López-Mingo Ballesteros	ESP	42:37	4:04	1:45:57	3:08	38:37	3:14:21
247	37	3206	Alexandre Monteiro	POR	23:44	3:02	1:57:06	3:23	48:53	3:16:06
248	15	3317	Simon Gelsthorpe	GBR	28:39	4:38	1:55:29	4:13	43:19	3:16:17
249	38	3207	Joaquim Rosado	POR	25:44	2:28	2:02:16	3:11	44:30	3:18:07
250	22	3301	Wes Mcnabb	USA	26:13	3:40	1:57:18	3:49	47:19	3:18:18
251	16	3315	Martin Davies	GBR	37:57	3:22	2:01:18	2:48	34:55	3:20:19
252	23	3276	Luis Cuesta Crespo	ESP	35:07	4:23	2:03:08	2:28	37:34	3:22:38
253	24	3306	Jeff Shmoorkoff	CAN	28:56	3:55	2:05:10	3:33	41:15	3:22:47
254	25	3300	Brett Edgerle	USA	21:08	3:35	2:02:42	5:21	50:59	3:23:43
255	6	3339	Steve Quattrin	CAN	29:22	4:06	2:02:58	3:49	45:01	3:25:14
256	16	3063	Pedro Bernardes	POR	25:03	3:25	2:09:15	2:59	45:05	3:25:45
257	17	3310	Diego Ortiz Rodriguez	ESP	39:00	2:45	1:50:04	4:29	49:42	3:25:57
258	33	3264	Chris Halioris	USA	27:00	3:25	2:01:21	3:51	50:53	3:26:28
259	7	3337	Sergey Geydrikh	RUS	25:16	2:43	2:13:23	3:34	44:10	3:29:04
260	1	3115	Monico Gomez Ruiz	ESP	2:38:20	-	2:05:51	3:45	50:11	3:30:31
261	2	3114	Pablo Blanco Antuña	ESP	28:44	2:00	2:05:55	3:43	50:11	3:30:32
262	39	3212	Daniel Brzycki	USA	31:51	4:00	2:05:11	3:27	46:13	3:30:41
263	44	3155	Omar Said Ahmed	KEN	32:55	3:00	2:01:59	3:05	50:47	3:31:44
264	8	3338	Michael King	AUS	24:36	4:05	2:03:11	4:16	55:45	3:31:51
265	18	3321	Paulo Rocha	POR	26:46	1:10	2:17:53	4:27	44:44	3:34:59

2019 Pontevedra ITU Cross Triathlon World Championships

Age groups - Results by gender

M

Rank	Cat.R.	Bib	Name	Country	Swim	1st Transition	Bike	2nd Transition	Run	Finish Time
266	1	3348	Anton Hergouth	AUT 	33:36	4:38	1:56:42	4:41	55:46	3:35:20
267	34	3242	Andres Miguel Prieto Lopez	ESP 	25:45	1:10	2:08:12	3:40	59:01	3:37:47
268	2	3346	Larry Mayse	USA 	30:09	5:16	2:16:33	5:29	50:12	3:47:36
269	35	3263	Duane Coker	USA 	32:39	4:11	2:21:55	4:11	48:52	3:51:46
270	1	3350	Steffen-Luis Neuendorff	GER 	29:29	4:48	2:22:29	4:16	53:49	3:54:50
271	9	3332	Francisco Gala Pla	ESP 	37:37	6:31	2:21:47	6:17	51:42	4:03:52
272	26	3304	Leon Whaanga	AUS 	37:23	4:47	2:34:25	3:43	47:42	4:07:59
273	40	3205	Ulisses Lopes	POR 	28:02	4:11	2:47:41	4:58	56:08	4:20:58
		3283	Ian Anderson	GBR 	17:05	1:10	—	—	—	—
		3143	Ramon Valiñas Martinez	ESP 	18:09	2:04	—	—	—	—
		3019	Francisco Muñoz Soto	ESP 	19:32	1:56	—	—	—	—
		3168	Steve Roberts	USA 	27:26	1:10	—	—	—	—
		3344	Grant Seagar	NZL 	25:24	3:18	—	—	—	—
		3277	Jose Luis Garcia Garcia	ESP 	47:33	6:07	—	—	—	—
		3345	Amândio Norberto	POR 	49:19	6:24	—	—	—	—