

2019 Târgu Mures ETU Multisport European Championships - Sprint Duat

Age Groups - Results by gender










F

Rank	Cat.R.	Bib	Name	Country	1st run	1st transition	Bike	2nd transition	2nd run	Finish Time
1	1	395	Nicole Allan	GBR	18:56	0:57	33:53	0:52	9:36	1:04:12
2	1	429	Sandrine Benz	SUI	19:00	0:53	33:45	1:02	9:35	1:04:12
3	2	397	Megan Powell	GBR	19:27	0:54	33:22	0:53	9:42	1:04:16
4	1	438	Claire Hall	GBR	19:38	0:48	33:15	0:48	10:04	1:04:31
5	1	410	Samantha Maher	GBR	19:22	1:00	33:21	0:55	9:55	1:04:31
6	2	406	Natalie Duncombe	GBR	19:12	0:55	33:39	0:52	9:59	1:04:36
7	1	467	Marinella Sciuccati	ITA	19:38	1:05	33:03	1:06	9:53	1:04:43
8	2	419	Karina Kaufmann	GBR	20:17	0:52	32:28	0:52	10:45	1:05:12
9	2	443	Seanin Gilmore	IRL	19:51	1:16	33:37	1:01	10:15	1:05:58
10	3	399	Rachael Vatter	GBR	19:47	0:54	34:27	0:51	10:04	1:06:01
11	1	448	Cathy Dawson	GBR	19:44	0:56	34:29	0:56	10:01	1:06:04
12	2	451	Angela Joiner-Handy	GBR	19:45	1:08	34:19	1:05	9:48	1:06:04
13	3	423	Emma Robinson	GBR	20:01	0:59	34:17	1:01	10:22	1:06:39
14	3	408	Katie Ferguson	GBR	20:07	0:58	34:19	1:02	10:39	1:07:03
15	1	390	Kim Baptista	GBR	20:26	1:02	34:09	0:49	11:15	1:07:40
16	4	418	Ruth Jones	GBR	19:45	1:08	35:54	0:57	10:11	1:07:53
17	1	432	Lorraine Mitchell	GBR	19:12	1:00	36:56	1:07	9:52	1:08:04
18	4	398	Abigail Scales	GBR	20:06	0:58	36:06	0:54	10:09	1:08:11
19	5	420	Laura Pescott	GBR	19:31	0:53	36:22	0:53	10:59	1:08:36
20	3	453	Sharron Manders	GBR	20:33	1:13	35:19	0:58	10:36	1:08:36
21	6	415	Marta Noelia Lluch Escuder	ESP	20:24	0:48	35:54	1:01	10:42	1:08:47
22	1	402	Ella Neale	GBR	19:43	1:19	36:43	1:07	9:58	1:08:48
23	2	401	Charlotte Halkyard	GBR	20:56	1:07	35:02	0:55	11:02	1:09:01
24	2	459	Rachel Edwards	GBR	21:16	1:13	35:04	1:05	10:39	1:09:16
25	4	413	Mandy Stewart	GBR	20:53	1:04	35:41	1:00	10:43	1:09:20
26	4	447	Jayne Baldwin	GBR	20:13	1:13	36:16	1:08	10:33	1:09:22
27	3	464	Amanda Young	GBR	21:17	1:09	35:17	0:59	10:43	1:09:23
28	3	440	Claire Lowe	GBR	21:27	1:01	35:10	1:01	11:07	1:09:43
29	2	391	Lilly ODell	GBR	21:13	0:51	35:32	0:56	11:14	1:09:44
30	4	460	Sarah Gill	GBR	21:41	1:05	34:49	1:06	11:06	1:09:45
31	2	434	Clare Smith	GBR	21:41	1:13	35:23	1:03	11:11	1:10:29
32	7	427	Frances Vickers	GBR	21:10	1:30	35:06	1:26	11:58	1:11:09
33	8	417	Lisa Gawthorne	GBR	20:08	1:08	37:47	1:12	11:08	1:11:22
34	5	466	Elizabeth OConnor	IRL	21:57	0:53	36:30	1:00	11:35	1:11:53
35	6	461	Claire Jackson	GBR	22:58	1:10	35:17	1:02	11:34	1:11:59
36	1	474	Heather Lambert	GBR	21:49	1:10	36:42	1:25	11:12	1:12:15
37	7	462	Deborah Lloyd	GBR	23:26	1:04	34:52	0:57	12:00	1:12:18
38	5	411	Amy Pay	GBR	22:18	1:04	36:07	1:08	12:00	1:12:35
39	8	458	Ann Cook	GBR	21:14	1:15	37:55	1:17	11:16	1:12:55
40	6	412	Lilli Peters	GBR	22:36	1:07	36:51	1:04	11:33	1:13:09
41	3	393	Amy Woodrooffe	GBR	22:23	1:04	37:09	0:59	11:41	1:13:14
42	3	431	Sarah Burns	GBR	23:46	1:08	34:29	1:08	12:47	1:13:17
43	9	422	Katie Roberts	GBR	21:43	1:20	38:19	1:25	10:54	1:13:39
44	4	437	Sarah-Jane Fox	GBR	22:20	1:10	38:29	1:07	11:09	1:14:13
45	2	471	Karen Cole	GBR	23:08	1:02	37:41	1:05	11:32	1:14:26
46	5	446	Anita Appius	SUI	22:25	1:07	38:25	1:23	11:10	1:14:28
47	3	470	Sue Clarke	GBR	22:15	1:11	38:26	1:17	11:39	1:14:46
48	10	421	Kate Price	GBR	21:52	1:12	38:19	1:06	12:26	1:14:53
49	6	450	Gabrielle Johnson	GBR	22:59	1:34	36:38	1:33	12:29	1:15:10
50	4	430	Victoria Brooks	GBR	22:25	1:11	39:02	1:14	11:35	1:15:27
51	5	442	Tracey Sample	GBR	24:41	1:03	36:28	1:05	12:30	1:15:45
52	11	425	Jennifer Tomblin	GBR	23:52	1:20	37:01	1:14	12:30	1:15:56
53	12	428	Diana Gal	ROU	22:13	1:49	39:00	1:11	12:08	1:16:19

2019 Târgu Mures ETU Multisport European Championships - Sprint Duat

Age Groups - Results by gender

F

Rank	Cat.R.	Bib	Name	Country	1st run	1st transition	Bike	2nd transition	2nd run	Finish Time
54	7	454	Suzanne Sharp	GBR 	23:04	1:22	38:38	1:10	12:07	1:16:19
55	6	436	Alison Blackwell	GBR 	23:04	1:14	38:51	1:15	12:19	1:16:42
56	3	403	Sarah Short	GBR 	21:48	0:53	40:51	1:04	12:17	1:16:51
57	7	407	Nicola Ellis	GBR 	23:59	1:11	39:08	1:01	12:01	1:17:17
58	13	424	Karen Round	GBR 	23:30	1:27	39:22	1:13	12:15	1:17:45
59	5	433	Caroline Partner	GBR 	24:12	1:02	39:21	0:56	12:25	1:17:54
60	8	409	Samantha Jennings	GBR 	23:17	1:19	39:41	1:19	13:01	1:18:35
61	14	426	Lucy Tugwell	GBR 	23:58	1:25	39:24	1:16	12:47	1:18:47
62	8	452	Louise Lane	GBR 	24:34	1:12	39:54	1:04	12:19	1:19:01
63	4	473	Diane Farmer	GBR 	22:39	1:33	42:09	1:19	11:48	1:19:26
64	7	439	Sarah Kennard	GBR 	26:19	1:26	36:48	1:22	13:37	1:19:30
65	9	465	Susanne Apfel	GER 	24:16	1:10	40:13	1:12	13:10	1:19:59
66	1	480	Lucia Soranzo	ITA 	24:50	1:12	40:11	1:22	12:35	1:20:08
67	4	392	Sasha Vail	GBR 	26:42	1:04	36:41	1:08	15:16	1:20:49
68	1	490	Gillian Doolan	GBR 	23:24	1:15	42:48	1:18	12:13	1:20:56
69	10	463	Debbie Maccoll	GBR 	26:03	1:35	38:52	1:18	13:12	1:20:59
70	15	416	Diana Farrell-Thomas	GBR 	23:47	1:17	43:22	1:08	12:26	1:21:57
71	2	479	Pam Oliver	GBR 	26:14	1:36	39:57	1:27	14:14	1:23:27
72	1	477	Helene Hill	GBR 	30:26	1:55	47:58	1:52	16:38	1:38:48
73	2	476	Sue Barnes	GBR 	31:12	1:49	50:54	2:01	16:48	1:42:43
		455	Anke Lakies	GER 	24:39	0:55	—	—	—	—

2019 Târgu Mures ETU Multisport European Championships - Sprint Duat

Age Groups - Results by gender

M

Rank	Cat.R.	Bib	Name	Country	1st run	1st transition	Bike	2nd transition	2nd run	Finish Time
1	1	259	Bruce Raeside	GBR	16:01	0:49	30:41	0:46	8:05	56:21
2	1	284	Huber Rossi	ITA	16:00	0:47	30:43	0:48	8:13	56:29
3	1	202	Reece Ashfield	GBR	16:30	0:45	30:38	0:42	8:26	56:59
4	1	215	David Pearson	GBR	16:45	0:48	30:23	0:46	8:30	57:10
5	1	312	David Serra Termens	ESP	17:04	0:44	30:12	0:46	8:38	57:22
6	1	237	James Oldfield	GBR	16:44	0:50	30:23	0:44	8:45	57:24
7	2	311	Christian Siedlitzki	AUT	17:11	0:47	30:00	0:48	8:45	57:30
8	1	295	Nick Shasha	GBR	17:05	0:48	30:08	0:52	8:41	57:32
9	2	217	Felix Wernham	GBR	16:46	0:41	30:27	0:48	8:53	57:32
10	2	280	Mark Taylor	GBR	17:16	0:45	30:40	0:45	8:37	58:02
11	2	261	Dan Tate	GBR	16:45	0:46	31:14	0:46	8:40	58:09
12	2	240	Marek Barczewski	POL	17:16	0:48	30:39	0:45	8:44	58:10
13	3	281	Bret Wilks	GBR	17:16	0:46	30:41	0:45	8:47	58:12
14	3	235	Thomas Greeves	GBR	17:10	0:53	30:39	0:47	8:58	58:24
15	1	227	Hugh Harris	GBR	17:14	0:41	30:50	0:48	8:54	58:24
16	2	203	Kai Boggon	GBR	17:23	0:42	30:36	0:42	9:24	58:46
17	3	207	Ned Potter	GBR	15:59	0:57	32:39	0:52	8:29	58:54
18	2	301	Krausz Zoltán	HUN	17:43	0:54	30:58	0:50	8:49	59:13
19	2	226	Jack Friend	GBR	17:10	0:53	31:29	0:46	8:57	59:14
20	4	277	Peter Kerry	GBR	17:27	0:50	31:20	0:52	8:53	59:20
21	5	270	David Malagon Lopez	ESP	17:54	0:52	30:44	0:52	9:00	59:21
22	4	233	Chris Bessemans	BEL	17:39	1:04	30:50	0:56	8:59	59:25
23	3	229	Leigh Schvartz	GBR	18:12	0:54	30:25	0:50	9:13	59:32
24	3	246	Istvan Csergedi	ROU	18:33	0:59	29:54	0:49	9:21	59:34
25	6	275	Gordon Irvine	GBR	17:48	0:50	30:56	0:49	9:14	59:35
26	1	346	Stefan Schütz	GER	18:02	0:54	30:41	0:54	9:10	59:40
27	7	271	Jonathan Carrick	GBR	18:21	0:55	30:16	0:46	9:36	59:52
28	4	253	Mark Jerzak	GBR	18:26	0:55	30:12	0:49	9:38	59:56
29	3	216	Joshua Southern	GBR	18:29	0:47	30:17	0:50	9:40	1:00:01
30	4	204	Alistair Fletcher	GBR	17:14	0:43	31:35	0:46	9:49	1:00:05
31	3	322	Ian Reid	GBR	18:44	0:53	30:43	0:53	9:20	1:00:32
32	5	256	Robert Osborn	GBR	18:38	0:49	30:02	0:57	10:09	1:00:33
33	2	331	Aeneas Appius	SUI	18:18	0:44	31:21	0:51	9:22	1:00:35
34	6	254	Richard Marshall	GBR	18:23	0:53	31:19	0:42	9:38	1:00:52
35	8	279	Simon Romei	GBR	18:11	0:58	31:27	0:57	9:21	1:00:53
36	5	488	Benjamin Enver Gardiner	GBR	16:47	1:04	33:04	1:07	8:55	1:00:56
37	6	209	Owen Wilkinson	GBR	17:17	0:47	32:12	0:57	9:49	1:00:59
38	3	343	Paul Spowage	GBR	18:01	0:55	31:30	0:54	9:43	1:01:01
39	3	296	Simon Smith	GBR	18:32	0:55	30:59	0:56	9:44	1:01:04
40	7	245	Adrian Costea	ROU	18:16	1:15	31:31	0:59	9:15	1:01:15
41	4	225	Alistair Brown	GBR	17:49	0:59	31:13	0:59	10:17	1:01:15
42	5	239	Laurence Willmott	GBR	18:56	0:50	31:23	0:49	9:21	1:01:17
43	8	262	Jamie Taylor	GBR	18:22	0:56	31:51	-	47:02	1:01:20
44	5	228	Simon Poole	GBR	18:53	0:52	31:24	0:48	9:49	1:01:44
45	9	267	Radu Cordosan	ROU	18:48	1:02	31:16	0:57	9:45	1:01:46
46	10	278	Steve Patterson	GBR	18:54	0:48	31:27	0:53	9:46	1:01:47
47	6	234	Tom Anderson	GBR	19:07	1:00	30:58	0:55	10:05	1:02:03
48	6	222	Istvan Terebesi	ROU	19:13	1:22	30:32	0:54	10:09	1:02:08
49	7	208	Clayton Thomas	GBR	18:28	0:52	32:01	1:04	9:51	1:02:14
50	7	223	Muhammet Yasin Güler	TUR	19:16	1:05	31:36	1:04	9:39	1:02:38
51	9	255	Chris Mills	GBR	19:37	0:53	31:25	0:50	10:17	1:03:01
52	4	326	Harry McDermott	IRL	18:31	0:55	33:40	0:59	9:08	1:03:12
53	5	324	Iain Wedge	GBR	18:40	0:59	33:38	0:54	9:13	1:03:21

2019 Târgu Mures ETU Multisport European Championships - Sprint Duat

Age Groups - Results by gender

M

Rank	Cat.R.	Bib	Name	Country	1st run	1st transition	Bike	2nd transition	2nd run	Finish Time
54	4	289	Adrian Bonner	GBR	18:16	0:53	33:59	0:49	9:37	1:03:33
55	5	297	Craig Sykes	GBR	18:47	1:04	33:23	1:01	9:29	1:03:43
56	6	310	Thomas Hackner	AUT	19:05	1:17	32:48	1:03	9:34	1:03:45
57	6	299	Simon Ward	GBR	18:39	0:57	33:49	1:06	9:21	1:03:50
58	7	315	Richard Conway	GBR	19:06	0:55	33:15	0:55	9:46	1:03:55
59	1	356	Phil Hurr	GBR	18:58	0:55	33:20	0:51	9:53	1:03:55
60	8	323	David Vickers	GBR	18:45	0:55	34:01	1:05	9:13	1:03:58
61	2	358	Simon Jones	GBR	18:51	0:55	33:32	0:55	9:48	1:03:59
62	7	298	Ross Taylor	GBR	19:03	0:56	33:16	1:01	9:45	1:03:59
63	10	260	Will Seely	GBR	18:13	0:59	34:42	0:59	9:11	1:04:03
64	4	348	Owen Barron	IRL	19:22	0:56	32:54	0:50	10:04	1:04:04
65	8	288	Thomas Schönauer	AUT	19:05	0:52	33:18	1:00	9:54	1:04:07
66	9	302	Marek Piekarski	POL	19:15	0:56	33:02	0:58	10:10	1:04:19
67	9	327	Tomasz Chmielewski	POL	19:14	0:52	33:03	1:01	10:26	1:04:34
68	5	341	Adam Prentis	GBR	19:57	0:59	33:30	0:48	9:24	1:04:36
69	11	272	Jason Carvalho	GBR	19:42	1:07	33:15	0:51	9:51	1:04:44
70	11	252	James Jennings	GBR	18:20	0:47	34:57	0:48	9:57	1:04:48
71	6	337	Steven Georgiadis	GBR	19:21	0:58	34:06	1:01	9:42	1:05:06
72	12	266	Cujbescu Alexandru	ROU	19:29	1:09	33:29	-	48:26	1:05:10
73	7	334	Gary Bonner	GBR	19:40	0:59	33:47	0:56	9:52	1:05:12
74	7	238	Andrew Robinson	GBR	19:05	1:00	33:22	1:06	11:07	1:05:39
75	8	338	Gerry Hyde	GBR	20:04	0:56	33:22	0:53	10:30	1:05:44
76	10	325	Paul Williams	GBR	20:24	0:57	33:57	1:00	9:38	1:05:54
77	8	206	Joseph Georgiadis	GBR	17:14	0:47	36:52	1:02	10:02	1:05:55
78	11	314	Andrew Bowler	GBR	20:27	0:52	34:00	0:58	9:40	1:05:55
79	8	232	Bogdan Adrian Pastrav	ROU	19:13	1:25	34:13	1:21	9:47	1:05:56
80	9	332	Santi Ribot Terricabras	ESP	19:50	1:11	33:21	1:03	10:33	1:05:56
81	8	224	Chris Beck	GBR	19:18	1:07	34:17	0:51	10:29	1:06:00
82	9	201	George Mehedintiu	ROU	18:55	0:54	34:55	0:57	10:24	1:06:03
83	12	318	Brendon Jackson	GBR	19:52	1:07	34:20	1:04	9:47	1:06:08
84	12	258	Steven Pollock	GBR	18:22	1:00	36:08	0:47	9:59	1:06:15
85	10	290	Timothy Boyling	GBR	20:08	0:56	33:24	1:07	10:49	1:06:22
86	1	366	Juan Vicente Izquierdo Rey	ESP	20:27	0:49	34:03	0:49	10:22	1:06:28
87	3	362	Gajdos Tamás	HUN	20:19	1:08	33:48	1:09	10:11	1:06:33
88	13	316	Alex Fowler	GBR	21:04	0:56	32:55	1:07	10:48	1:06:48
89	10	333	Didier Marmorat	FRA	20:23	1:02	33:59	1:04	10:24	1:06:51
90	14	321	David Pulford	GBR	20:27	0:57	34:26	0:54	10:15	1:06:57
91	11	340	Simon Phillips	GBR	20:51	1:15	33:16	1:18	10:20	1:06:58
92	9	236	Stuart King	GBR	20:46	0:57	33:02	1:03	11:21	1:07:06
93	12	345	Kevin Wilson	GBR	20:28	1:06	33:41	1:09	10:54	1:07:16
94	13	274	Richard Folley	GBR	19:49	0:59	33:18	0:58	12:19	1:07:21
95	11	293	Ian Micklethwaite	GBR	19:00	0:58	36:03	0:58	10:24	1:07:21
96	4	214	Bradley ODonoghue	GBR	19:06	0:57	36:53	1:01	9:55	1:07:49
97	4	359	Alastair Stewart	GBR	21:05	0:57	34:01	1:01	10:53	1:07:54
98	5	357	David IAnson	GBR	19:11	1:09	36:24	1:15	10:19	1:08:17
99	6	354	Geoff Brewster	GBR	20:54	1:04	34:57	1:01	10:28	1:08:22
100	15	320	Paul Mammatt	GBR	21:21	0:56	33:46	0:58	11:26	1:08:24
101	7	363	Carlo Croce	ITA	20:33	0:52	34:35	1:03	11:29	1:08:30
102	16	313	Andy Biggs	GBR	21:21	1:00	34:34	0:53	10:51	1:08:37
103	5	218	Eugen Marc	ROU	21:17	1:16	33:24	1:10	11:39	1:08:43
104	17	319	James Lee	GBR	20:26	1:11	34:28	1:06	11:41	1:08:49
105	8	353	Andrew Billington	GBR	20:38	1:11	35:00	1:02	11:02	1:08:51
106	13	344	Ian Vatter	GBR	21:12	1:19	34:33	1:13	10:38	1:08:53

2019 Târgu Mures ETU Multisport European Championships - Sprint Duat

Age Groups - Results by gender

M

Rank	Cat.R.	Bib	Name	Country	1st run	1st transition	Bike	2nd transition	2nd run	Finish Time
107	14	285	Attila Szasz	ROU	20:10	1:30	33:37	1:55	12:33	1:09:43
108	18	317	Michael Gill	GBR	21:11	1:09	34:36	1:03	11:50	1:09:48
109	12	300	Stefan Dreesbach	GER	22:17	1:04	33:57	1:27	11:45	1:10:28
110	14	336	Steve Dickens	GBR	22:59	1:11	33:36	1:06	11:40	1:10:31
111	15	268	Adrian Fodor	ROU	20:09	1:53	35:36	1:47	11:29	1:10:51
112	9	355	David Colley	GBR	22:35	1:14	36:50	1:13	10:30	1:12:21
113	2	372	Ian Selmes	GBR	21:10	1:29	38:27	1:08	10:32	1:12:44
114	3	371	Steven Rue	GBR	22:37	0:56	37:09	0:56	11:11	1:12:47
115	1	379	Mick Anglim	GBR	23:39	0:59	36:03	0:56	11:54	1:13:29
116	4	374	Richard Smith	GBR	22:33	0:59	37:17	1:08	11:43	1:13:37
117	13	250	Mihai Voaides	ROU	22:02	2:26	35:49	1:47	11:35	1:13:37
118	5	376	Vass Sándor	HUN	23:51	1:17	35:32	1:12	11:58	1:13:48
119	16	282	Jánosi Balázs	HUN	22:13	0:54	38:15	0:54	11:39	1:13:54
120	15	335	John Clarke	GBR	22:39	1:16	37:13	1:13	11:36	1:13:56
121	19	308	Viktor Klosz	ROU	23:27	2:02	35:15	1:18	12:23	1:14:22
122	6	377	Paolo Bartolozzi	ITA	25:37	0:58	35:24	-	51:16	1:14:29
123	20	307	Titus Dulacioiu	ROU	21:31	1:22	38:41	1:16	11:41	1:14:29
124	16	342	Matt Rylatt	GBR	22:27	1:08	33:14	1:19	16:30	1:14:35
125	7	369	James Howard Jeffrey	GBR	22:46	1:22	37:12	1:18	12:05	1:14:40
126	13	292	Craig Duke	GBR	23:18	1:20	39:06	1:07	12:03	1:16:52
127	17	269	Ionut Tandare	ROU	22:23	1:18	39:52	1:59	11:40	1:17:10
128	8	368	Richard Hardy	GBR	25:47	1:08	36:12	1:04	13:14	1:17:23
129	10	352	Alastair Benbow	GBR	22:38	1:00	41:19	0:58	11:40	1:17:33
130	9	367	Michael Cook	GBR	24:42	1:33	37:34	1:38	12:16	1:17:41
131	14	249	Gabriel Opreacu	ROU	23:09	2:00	38:56	1:52	12:20	1:18:15
132	10	375	Paul Turner	GBR	26:04	1:10	40:08	1:06	13:46	1:22:12
133	1	385	Jánosi György	HUN	26:03	1:06	42:21	1:07	12:30	1:23:05
134	2	382	David Gilbert	GBR	27:05	1:15	42:30	1:23	15:37	1:27:48
135	2	380	Andrzej Warhaftig	GBR	27:29	1:22	45:29	1:36	14:05	1:30:00
136	1	387	Reinhold Wolter	GER	36:11	2:55	50:12	2:26	18:44	1:50:27
137	3	383	John Nugent	GBR	39:33	1:44	51:28	2:16	18:25	1:53:24
138	4	384	Michael Temple	GBR	38:53	2:37	52:05	1:55	18:16	1:53:44
139	1	388	Maurice Young	GBR	42:26	2:05	48:55	2:23	19:19	1:55:07
		370	John Peacock	GBR	20:34	1:09	—	—	—	—
		361	Hans Richter	GER	22:40	1:20	36:46	1:27	7:15	1:09:26
		287	Vietor Benescu	ROU	23:20	1:30	38:11	1:14	6:58	1:11:12
		248	Zsombor Keresztes	ROU	22:19	2:24	37:27	2:14	11:26	1:15:47
		306	Ovidiu Dimbean	ROU	20:53	1:33	46:02	1:35	6:34	1:16:36
		351	Ionel Agapie	ROU	28:35	1:24	49:34	1:33	10:41	1:31:44
		291	Dan Carroll	GBR	19:59	0:59	32:54	0:33	7:11	1:01:34
		339	Robert O'Rourke	GBR	20:47	1:29	34:43	1:20	6:09	1:04:26
		360	Claus Mees	GER	20:37	0:55	35:14	1:02	10:47	1:08:32